

# Supporting Pupils with Medical Conditions

Approved by: Mrs Penny Hustwick Date: May 2018

Last reviewed on: May 2024

Next review due by: May 2025



### **INTERNAL HEALTH & SAFETY**

### MEDICATION IN SCHOOLS

#### **CONTENTS:**

- 1. The Law
- 2. Key Actions
- 3. Introduction
- 4. Roles and Responsibilities
- 5. Developing & Implementing the School Policy
- 6. Managing Medicines on School Premises
- 7. Self Management
- 8. Refusing Medication
- 9. Dealing with Medicines Safely
- 10. Procedure for misadministration of medication
- 11. Record keeping
- 12. Emergencies
- 13. Educational Visits & sporting activities
- 14. Training
- 15. Other issues for consideration
- 16. Liability & Indemnity
- 17. Unacceptable practice
- 18. Complaints
- 19. Further advice
- 20. Further sources of information
- 21. Guidance relating to specific medical conditions:
  - A. Anaphylactic shock
  - B. Asthma
  - C. Diabetes

### 23. TEMPLATES & FORMS

- Template A: Individual healthcare plan
- Template B: Parental agreement for setting to administer medication (Med1)
- Template C: Record of medicine administered to an individual child
- Template D: Record of medicine administered to all children (Med2)
- Template E: Misadministration of Medication form (Med3)
- Template F: Staff training record –administration of medicines
- Template G: Contacting emergency services
- Template H: Model letter inviting parents to contribute to individual health care plan development
- Template J: Consent form for Use of emergency salbutamol inhaler
- Template K: Specimen letter to inform parents of emergency salbutamol inhaler use
- Appendix 1: Example policy for the administration of medication in Schools
- Appendix 2: Link to the FULL Department of Education Guidance documents
  - Supporting pupils at school with medical conditions
  - Use of Emergency salbutamol inhaler in schools

### 1. THE LAW

- 1.1 Under the Health & Safety at Work Act 1974 the employer is responsible for making sure that a school has a health and safety policy. This should include procedures for supporting pupils with medical needs including managing prescribed medication.
- 1.2 The Children & Families Act 2014, Section 100, places a duty on governing bodies of maintained schools, proprietors of academies and management committees of PRU's to make arrangements for supporting pupils at their school with medical conditions.
- 1.3 The teacher's general duty to act "in loco parentis" is also relevant in deciding whether what is being requested is what would be expected of a reasonable parent in the same circumstances.

### 2. KEY ACTIONS:

- a. Pupils at school with medical conditions should be properly supported so that they have full access to education, including school trips and physical education.
- b. Governing bodies MUST ensure that arrangements are in place in schools to support pupils at school with medical conditions.
- c. Governing bodies should ensure that school leaders consult health and social care professionals, pupils and parents to ensure that the needs of children with medical conditions are effectively supported.
- d. Ensure that medicines are kept safely whilst in school in accordance with the Control of Substances Hazardous to Health Regulations 2002 (COSHH).

### 3. INTRODUCTION

On 1 September 2014 a new duty will come into force for governing bodies to make arrangements to support pupils at school with medical conditions. The statutory guidance is intended to help governing bodies meet their legal responsibilities and sets out the arrangements they will be expected to make, based on good practice. The aim is to ensure that all children with medical conditions, in terms of both physical and mental health, are properly supported in school so that they can play a full and active role in school life, remain healthy and achieve their academic potential.

# THIS GUIDANCE SUMMARISES KEY POINTS FROM THE DE GUIDANCE: 'SUPPORTING PUPILS AT SCHOOL WITH MEDICAL CONDITIONS' AND MUST BE USED IN CONJUNCTION WITH THIS DOCUMENT

# 4. ROLES & RESPONSIBILITIES

4.1 The Governing body should ensure that the school's policy clearly identifies the roles and responsibilities of all those involved in the arrangements they make to support pupils at school with medical conditions.

### 5. DEVELOPING AND IMPLEMENTING THE SCHOOL POLICY

- 5.1 Governing bodies should ensure that all schools develop a policy for supporting pupils with medical conditions that is reviewed regularly and is readily accessible to parents and school staff. In developing their policy, schools may wish to seek advice from any relevant healthcare professionals.
- 5.2 Governing bodies should ensure that the arrangements they set up include details on how the school's policy will be implemented effectively, including a named person who has overall responsibility for policy implementation. Details should include:

- who is responsible for ensuring that sufficient staff are suitably trained,
- a commitment that all relevant staff will be made aware of the child's condition.
- cover arrangements in case of staff absence or staff turnover to ensure someone is always available.
- briefing for supply teachers,
- risk assessments for school visits, holidays, and other school activities outside of the normal timetable, and
- monitoring of individual healthcare plans.
- 5.3 Governing bodies should ensure that the arrangements they set up include details on how the school's policy will be implemented effectively, including a named person who has overall responsibility for policy implementation.
- 5.4 Governing bodies should ensure that the school's policy sets out the procedures to be followed whenever a school is notified that a pupil has a medical condition.

#### 6. MANAGING MEDICINES ON SCHOOL PREMISES

6.1 The governing body should ensure that the school's policy is clear about the procedures to be followed for managing medicines.

#### 6.2 Short Term Medical Needs

- 6.2.1 Medicines should only be administered at school when it would be detrimental to a child's health or school attendance not to do so.
- 6.2.2 Some pupils who are well enough to return to school may need to finish taking a course of antibiotics or apply lotion at the end of a prescribed course. This should only happen when absolutely essential and with their parent's written consent.
- 6.2.3 Where feasible medication should be taken before or after school. Alternatives would be to make arrangements to go home at lunchtime or for the parent to come to school to administer medication.

# 6.2.1 Non-prescription medication for pain relief

Medicines that are available over the counter (OTC) (i.e. those medicines that do not require a prescription) do not need a GP signature/authorisation/prescription in order for the school/nursery/childminder to give it. It is appropriate for OTC medicines to be administered by a member of staff in the nursery or school, or self-administered by the pupil during school hours, following written permission by the parents, as they consider necessary.

Over the counter medicines that may be considered suitable for short term use include paracetamol or ibuprofen suspension for short term (one or two days).

Specific staff should be authorised to issue pain relievers who should adhere to the following:

- Staff should not give any prescription or non-prescription medication to pupils under 16 without the parent's consent.
- A child under 16 should never be given medicine containing Aspirin, unless prescribed by a doctor.
- Regardless of age enquiries must always be made as to whether the pupil is taking any other
  medication, checks must be made to ensure that there are not likely to be adverse health effects
  from the interaction of the two.
- Dosage must always be in accordance with the instructions specified on the product container and enquiries made as to when any previous dose of pain reliever was taken so that the stated dose is not exceeded.
- The pupil should be supervised whilst taking medicine to ensure that they are swallowed and not accumulated.

 A written record of the dates and times of each administration is made in the Administration of Medicines Record (Template C). Frequent requests for analgesia should be raised with the pupil's parent so that further medical assessment can be made.

### 6.3 Long Term Medical Needs

6.3.1 Governing bodies should ensure that the school's policy covers the role of **individual healthcare plans (Template A)**, and who is responsible for their development, in supporting pupils at school with medical conditions.

# 6.3.2 This duty also applies to Special Schools and should be read in conjunction with the SEN code of practice.

6.3.3 Early years settings should continue to apply the Statutory Framework for the Early Years Foundation Stage:

https://www.gov.uk/government/uploads/system/uploads/attachment\_data/file/335504/EYFS\_framework\_from\_1\_September\_2014\_with\_clarification\_note.pdf

#### 7. SELF MANAGEMENT

- 7.1 It is good practice to allow pupils who can be trusted to do so to manage their own medication from a relatively early age and schools should encourage this provided the safety of other pupils is not compromised. If pupils can take medication themselves then staff may only need to supervise this.
- 7.2 Governing bodies should ensure that the school's policy covers arrangements for children who are competent to manage their own health needs and medicines.

### 8. REFUSING MEDICATION

No pupil should be forced to take medication. The school should inform the child's parents/carers as a matter of urgency of any refusal and call an ambulance if necessary.

### 9. DEALING WITH MEDICINES SAFELY

- 9.1 The Headteacher is responsible for ensuring that pupils have access to their medicine when it is needed.
- 9.2 Medication that has to be stored at school must be stored securely but in a location known to the pupil who knows who to go to for access. Some medication may need to be refrigerated. **This is** particularly important to consider when outside of school premises e.g. school trips.
- 9.3 Children who have access to their Inhalers/Epipen/insulin at home and are competent at administering their own medication should be allowed to carry their Inhaler/Epipen/insulin around with them at school. Most secondary pupils should be mature enough to carry their own Inhalers/Epipens/insulin as they do their diabetic kit.
- 9.4 In Infant, Primary and Junior Schools, Inhalers/Epipens should be kept in the class teacher's unlocked drawer in a well disciplined classroom if children are not sufficiently mature to carry their own. Where the child is not carrying their own insulin, the insulin needs to be kept either in a locked cupboard or a locked room in accordance with COSHH regulations. The glucose test kit and hypo treatments do not need to be locked away.

Access to the medication must be achievable within one minute of the child needing it. If there is any question of contamination, keep the Inhaler/Epipen/insulin in a clean, plastic lidded container

9.5 If any pupils with diabetes have to test glucose levels during the day by using a lancet and blood stick – a Sharps box should be provided by the parents (it is free to them from the NHS and should be

changed every **3 months** by parents even if not full and safely disposed of as instructed to them by their child's Diabetic Nurse).

- 9.6 Parents are responsible for supplying medication in the smallest practicable amount. Schools should only accept prescribed medicines that are in date, labelled, provided in the original container as dispensed by a pharmacist and include instructions for administration, dosage and storage. The exception to this is insulin which must still be in date, but will generally be available to schools inside an insulin pen or a pump, rather than in its original container.
- 9.7 Parents must inform the school of any changes in medication such as change of dosage or if that medication has been stopped.
- 9.8 Parents should collect medication that is no longer needed or date-expired medication, as it is their responsibility to dispose of it.

# 10. PROCEDURE FOR MISADMINISTRATION OF MEDICATION

- 10.1 Upon the discovery of medicines being given to the wrong child, or when the incorrect dosage has been given (under or over dosing), immediately contact a first aider, then Head/Deputy Teacher or must be notified. **Never leave the child unattended**.
- 10.2 In the event of the child receiving the incorrect medication, going into unconsciousness, or displaying severe signs or systems of a reaction to that medication, an ambulance must be summoned immediately (dial 999). Details of the medication, dose given and time given must be given to the ambulance crew or doctor. A member of staff must escort the child transferred to hospital.
- 10.3 Advice must be sought from a Doctor or pharmacist on the best course of action to take. The advice given must be followed and records made on the child's file.
- 10.4 Contact the parents/carers of the children affected as soon as possible.
- 10.5 While waiting for medical help the child concerned **must be supported by a fully qualified First Aider, at all times.** 
  - Upon seeking advice then a full record must be kept, details must include:
  - Date and time doctor consulted
  - Name of the doctor
  - Details of what happened
  - Advice given
  - Details of any signs, symptoms or reactions
- 10.6 Unless otherwise informed, regular checks must be made on the child concerned and other support staff made aware of what happened. Records must be kept of each time the child concerned is checked.
- 10.7 If the incident falls under RIDDOR then the HSE must be informed, in accordance with RIDDOR guidelines. Notify Health and Safety unit as soon as possible to discuss incident and in turn who will notify HSE.

No medication which was administered incorrectly should be disposed of. This is in case the child who received the medication dies and an inquest is held. This is for a period of 7 days after death.

10.8 If the medication wrongly administered to a child, belongs to another pupil, then medical advice must be sought by the head/deputy teacher via a registered practice doctor or out of hours, on the best course of action following the missed medication.

- 10.9 An investigation must take place after the incident to include a full review of all risk assessments, current practices and the policies & procedures governing the management of medication, in order to stop further incidents from occurring.
- 10.10 The head/deputy teacher must debrief and support the person, who administered the medication incorrectly, and take the appropriate course of action, as required, which may include retraining.
- 10.11 If repeat incidents are made by the same member of staff then seek further guidance from whoever provides your HR advice.
- 10.12 The Misadministration of Medication Incident Form: Med3 (Template E) must be completed with a copy sent to your Health &Safety Advisor.

#### 11. RECORD KEEPING

- 11.1 Written records should be kept of all medicines administered to children (Template D).
- 11.2 No pupil under the age of 16 should be given medication without the parent/guardian's written consent. Parents should complete Template B (Med 1) if medication is needed to be administered whilst at school.
- 11.3 It is best to keep an Administration of Medicines Record with all medication information in it as evidence that staff have followed the procedures (Template C). Once medication is no longer required the form Med 1 can be placed in the pupil's personal file for the same purpose.

#### 12. EMERGENCIES

- 12.1 As part of general risk management processes, all schools should have arrangements in place for dealing with emergencies (Template G).
- 12.2 Where a child has an individual healthcare plan, this should clearly define what constitutes an emergency and explain what to do, including ensuring that all relevant staff are aware of emergency symptoms and procedures. Other pupils in the school should know what to do in general terms, such as informing a teacher immediately if they think help is needed.
- 12.3 If a child needs to be taken to hospital, staff should stay with the child until the parent arrives, or accompany a child taken to hospital by ambulance. Schools need to ensure they understand the local emergency services cover arrangements and that the correct information is provided for navigation systems.
- 12.4 All staff should know how to call the emergency services, who the qualified first aiders are and where to get hold of them in an emergency within the school, and the same for the appointed persons who could also take charge of any emergency situation.

# 13. EDUCATIONAL VISITS AND SPORTING ACTIVITIES

13.1 Schools and settings should consider what reasonable adjustments they might make to their procedures to enable children with medical needs to participate fully and safely in visits and sporting activities.

It may be necessary to include an additional member of staff, parent or volunteer to accompany a particular child. Arrangements for taking any necessary medicines will also need to be considered.

- 13.2 Staff supervising trips, visits and sporting activities should be aware of any medical needs and a copy of any health care plans should be taken on trips and visits in the event of the information being required in an emergency.
- 13.3 Any doubts should be resolved in conjunction with parents and medical advice.

#### 14. TRAINING

- 14.1 Training should be sufficient to ensure that staff are competent and have confidence in their ability to support pupils with short term, long term and permanent medical conditions.
- 14.2 Training may be delivered by:
  - Health Visitor
  - School Nurse
  - > Children's Nurse Acute Unit
  - Children's Community Nurse
  - Specialist Nurse
- 14.3 There must be adequate numbers of trained persons to provide cover during lunch or other breaks
- 14.4 School staff will receive a certificate indicating that they have successfully undertaken training
- 14.5 Staff are recommended for re-training annually or sooner if appropriate.
- 14.6 Staff must not give prescription medicines or undertake health care procedures without appropriate training. A first aid certificate does <u>NOT</u> constitute appropriate training in supporting children with medical conditions.
- 14.7 A record of staff training must be kept (Template F).

### 15. OTHER ISSUES FOR CONSIDERATION

Governing bodies may want the school's policy to also refer to:

- Home to school transport
- Defibrillators
- Asthma inhalers

#### 16. LIABILITY AND INDEMNITY

Staff are often concerned as to whether they are covered by Council insurance to administer medication – the answer is yes, provided that they act in good faith, within the limits of their authority and observe the policy terms and conditions. Any queries should be discussed with the schools insurance officer.

### 17. UNACCEPTABLE PRACTICE

Governing bodies should ensure that the school's policy is explicit about what practice is not acceptable. Although school staff should use their discretion and judge each case on its merits with reference to the child's individual healthcare plan, it is not generally acceptable practice to:

- prevent children from easily accessing their inhalers and medication and administering their medication when and where necessary;
- assume that every child with the same condition requires the same treatment;

- ignore the views of the child or their parents; or ignore medical evidence or opinion, (although this may be challenged);
- send children with medical conditions home frequently or prevent them from staying for normal school activities, including lunch, unless this is specified in their individual healthcare plans;
- if the child becomes ill, send them to the school office or medical room unaccompanied or with someone unsuitable;
- penalise children for their attendance record if their absences are related to their medical condition eg hospital appointments;
- prevent pupils from drinking, eating or taking toilet or other breaks whenever they need to in order to manage their medical condition effectively;
- require parents, or otherwise make them feel obliged, to attend school to administer medication or
  provide medical support to their child, including with toileting issues. No parent should have to give
  up working because the school is failing to support their child's medical needs; or
- prevent children from participating, or create unnecessary barriers to children participating in any aspect of school life, including school trips, eg by requiring parents to accompany the child.

### 18. COMPLAINTS

Governing bodies should ensure that the school's policy sets out how complaints may be made and will be handled concerning the support provided to pupils with medical conditions.

#### 19. FURTHER ADVICE

The Department of Education Guidance "Supporting Pupils at School with Medical Conditions"

School and Governor Support	01952 380807
School Nurse	0333 3583328
Occupational Health Team	01952 383630
Internal Health & Safety Advisor	01952 383627
Department for Education (DfE)	Supporting Pupils at School with Medical Conditions April 2014

### 20. FURTHER SOURCES OF INFORMATION

https://www.gov.uk/government/publications/supporting-pupils-at-school-with-medical-conditions/links-to-other-useful-resources

# 21. GUIDANCE RELATING TO SPECIFIC MEDICAL CONDITIONS

# A. Anaphylactic Shock

A.1 Anaphylaxis is an acute, severe allergic reaction requiring immediate medical attention – it can be life threatening. It can be triggered by certain foods (eg nuts, eggs, milk or fish), certain drugs or insect stings. Every effort should be made to prevent known sufferers from coming into contact with substances that are known to bring on the reaction. Symptoms usually occur within minutes of being exposed to the trigger and may include:

- Itching or a strange metallic taste in the mouth
- Swelling of the throat and tongue
- Difficulty in swallowing
- Hives
- · Generalised flushing of the skin
- Abdominal cramps and nausea
- Increased heart rate
- A.2 If the school is aware that a pupil has been diagnosed as having a specific severe allergy and is at risk of anaphylaxis then contact: Sandra Williamson, School Nurse Manager at: <a href="mailto:Sandra.williamson@shropcom.nhs.uk">Sandra.williamson@shropcom.nhs.uk</a>. They will provide advice and assistance in drawing up a contract of care and staff training.
- A.3 Pupils who have been diagnosed are likely to carry prescription medication which may include an adrenaline injection to be given via an "Epipen". The age of the child and the severity of the attack will largely determine whether they are able to self-administer the treatment or will require assistance. This makes it essential for an individual care plan to be worked out and for as many staff to be trained in the necessary emergency action as possible.

#### B. Asthma

- B.1 Asthma is a disorder of the lungs affecting the airways which narrow in response to certain triggers. This narrowing produces the classical symptoms of wheezing and breathlessness.
- B.2 With effective treatment symptoms should be minimal allowing children to lead a normal life and to play a full part in school activities. If not effectively controlled asthma can affect the ability to exercise and lead to waking in the night with consequent tiredness during the day. A very severe asthma attack if not treated, can be fatal.

#### B.3 The asthmatic at school

On entry into school the parent should tell the school that the child has asthma and complete form Med 1 if appropriate. Details of the type of treatment and what to do in the case of a severe asthma attack must be recorded. Action in an emergency will need to be determined in conjunction with the parents.

# B.4 Triggers that can provoke asthma

- Viral infections of the upper respiratory tract eg colds
- Exercise
- Cold air
- Furry animals
- Fumes from science experiments
- Tobacco smoke and atmospheric pollution
- Grass pollen
- Extremes of emotion

# B.5 Inhalers

Inhalers are the commonest form of medication for asthma and basically are either:

- Relievers (blue) or
- Preventers (commonly brown)

**Preventers** are usually regularly taken once or twice a day and therefore do not normally need to be taken at school.

**Relievers** should be available immediately and used before exercise. They should also be used if the child becomes breathless or wheezy or coughs excessively. Relievers are best kept on the child's person, but if

not, must be available within one minute wherever the child is. Relievers cause no harm if taken by a non asthmatic.

From 1 October 2014 Schools will be allowed to keep a salbutamol inhaler for use in emergencies when a child with asthma cannot access their own inhaler.

The inhaler can be used if the pupil's prescribed inhaler is not available (for example, because it is broken, or empty).

Keeping an inhaler for emergency use will have many benefits. It could prevent an unnecessary and traumatic trip to hospital for a child, and potentially save their life.

The emergency salbutamol inhaler should only be used by children, for whom written parental consent **(Template J)** has been given, and who have either been diagnosed with asthma and prescribed an inhaler, or who have been prescribed an inhaler as reliever medication.

A record of the administration of the emergency inhaler must be recorded and a letter sent to the parents **(Template K)** 

For further information on using emergency inhalers, please refer to **Guidance for schools** published by the department of health.

### B.6 Procedure for dealing with an asthma attack

- 1. Child becomes breathless, wheezy or develops a continuous cough
- 2. Sit the child on a chair in the position they feel most comfortable, in a quiet spot.
- 3. Do not allow others to crowd round and do not lie them down.
- 4. Get the child to take their reliever in the usual dosage.
- 5. Wait ten minutes, if symptoms disappear the pupil can continue as normal.
- 6. If symptoms persist then try giving:
- a further dosage of reliever
- or, if prior permission has been given, 6 puffs of reliever through a spacer
   whilst calling parent/GP/ambulance as appropriate given the seriousness of the situation or, as has been agreed in the emergency action plan for that child.

If the child has no reliever at school call parent/GP/ambulance as appropriate given the seriousness of the situation, or if permission has been given by the parent to administer the emergency inhaler.

For further information on the use of guidance on emergency use of inhalers in schools Guidance on use of emergency inhalers in schools September 2014

### B.7 Severe asthma

Severe asthma is characterised by:

- normal relieving medication failing to work
- the child becoming too breathless to talk
- rapid breathing (eg > 30 breaths per minute)

Continue giving inhaler *or* give 6-10 puffs of reliever through a spacer *whilst* calling an ambulance or take to hospital/parent/GP as appropriate given the seriousness of the situation or as has been the agreed emergency action for that child.

#### C. Diabetes in School

The Shrewsbury and Telford Hospital NHS Y Health NHS Trust

#### **DIABETES MANAGEMENT IN SCHOOL**

Diabetes is a condition in which the body is unable to regulate the amount of glucose in the blood, due to a either a lack of insulin production or reduced insulin effectiveness. There are several forms of diabetes, two of the most common in childhood being Type1 Diabetes and Type 2 Diabetes. Type 1 Diabetes is always managed by insulin replacement, given via injection or insulin pump therapy. Type 2 diabetes can be managed in a variety of ways, for example with diet control and exercise, oral medications and sometimes insulin injections. The overall aim of any treatment is to maintain blood glucose levels as close to the normal range of 4-8mmol/l as possible.

Diabetes management can affect daily activities such as school attendance, participation in extra-curricular activities, social inclusion and family life, having an impact on the child's mental health, emotional wellbeing and development (DOH 2007).

It has been shown however, that improved management and control of diabetes in children can improve academic performance and school attendance, reduce hospital admissions, and reduce the chances of developing long term complications of diabetes (DCCT 1993).

The Department of Health (2007) therefore recommend that children and young people be offered a range of diabetes management options and support which have the potential to improve control and encourage/enable self management, and hence lessen the impact diabetes has on their lives.

#### What does this mean for schools?

Schools have a statutory duty to ensure that arrangements are in place to support pupils with medical conditions and should ensure that children can access and enjoy the same opportunities in school as any other child (Depratment for Education 2014).

This requires:-

- Completion of an Individual Health Care Plan (see below).
- All staff should be aware that the student has diabetes. They should also be aware of their responsibilities
  towards the student and any training they should access in accordance with the school's policy for
  supporting pupils with medical conditions.
- Storage of blood glucose monitoring equipment, insulin pen and insulin, and hypoglycaemia treatments in accordance with school policy on the safe storage medicines in school.
- Maintenance of consumables needed for diabetes management in school via student's parents/quardian.
- Safe storage of used sharps in an approved container and replacement of the container every 3 months via the student's parents/guardian.

- Record of diabetes related activities performed by staff on behalf of the student.
- Relevant training and support for all staff with regard to diabetes management.

Students should be given the option of carrying a blood glucose monitor and fast acting glucose with them to enable the rapid detection and treatment of hypoglycaemia. This will not only encourage and support self-management and reduce time spent out of class in first aid rooms, but also reduce delays in hypoglycaemia treatment which could lead to unconsciousness.

Students may also be given the option of carrying their insulin with them at the discretion of the school. NB. Students using insulin pump therapy will need to be attached to their insulin pump containing insulin throughout the school day.

Additional information:

**Absence from school** - Children and young people with diabetes are required to attend medical appointments at least every 3 months most of which will be during school hours. They may also require time off school to attend psychology or counselling appointments, dietetic appointments or structured education sessions related to their condition. The student's parent/guardian will inform school whenever such absences are necessary.

**Exams** – If a student is due to sit an exam, please inform their Diabetes Specialist Nurse, who will provide written information for the examination officer, explaining why extra time may be required to complete the exam.

**School trips and activities outside of normal school hours** – A risk assessment should be carried out and arrangements put in place to ensure the student can participate fully in all activities. If additional diabetes training is required for staff, this should be requested from the Diabetes Specialist Nurse at least 4 weeks before the activity is due to take place.

# INDIVIDUAL HEALTH CARE PLAN FOR DIABETES MANAGEMENT IN SCHOOL

This care plan has been agreed by the student's diabetes specialist nurse, parents/guardian, the child/young person and relevant school staff. The plan should be reviewed at least annually by parents/guardian and school staff, with the involvement of the diabetes specialist nurse if there have been major changes in management.

Name of School:			
Date of Plan:			
		Date of Birth:	
Address:			
Who to contact for further info	ormation/advice		
Mother/Guardian:			
Telephone: Home:	Work:	Mobile	
Father/Guardian:			
Telephone: Home:	Work:	Mobile	
Diabetes Nurse Name:	Phon	ne number:	
School Nurse:	Phor	ne number:	
School/Home Link staff member	r:		
		ed training by a Paediatric Diabetes Specialis dent in the management of their diabetes.	st
Blood Glucose Monitoring			
•		xhibits symptoms of hyperglycaemia (blood ucose level below 4 mmols/l) and appropriate	Э
Blood glucose levels should also	o be routinely checked at the	e following times:-	
Midmorning Time:	Before Lunch Time:	Midafternoon Time:	
At the end of school day Time:	Before	re afterschool clubs Time:	
Before, during (every 30-45 min	utes) and after exercise Tim	ne:	
Target range for blood glucose	is mmols/l.		
Can student perform own blood	glucose checks? Yes/No		

If Yes, do they require school staff supervision? Yes/No
Names of staff to perform blood glucose tests/ supervise student carrying out their own blood glucose test. (delete as applicable)
All staff named above should have received training by a Paediatric Diabetes Specialist Nurse and been assessed as competent to support the student in the management of their diabetes (see attached competency documents).
Meals and snacks required
Mid-morning snack:
Lunch:
Mid-afternoon snack:
After school snack:
Insulin Injections
Possible side effects of insulin:-
Localised pain, inflammation or irritation - apply cold compress and inform parent/ guardian.
Hypoglycaemia (blood glucose less than 4mmol/l) – see later for signs, symptoms and management.
Insulin injection required at lunchtime? Yes / No
If yes, the insulin injection should be given <u>immediately</u> before lunch unless the pre lunch blood glucose result is less than 4 mmols/l, in which case the student should be treated for hypoglycaemia (see below) and should eat lunch <u>before</u> receiving the insulin injection.
NB. Students should not be required to queue for food after receiving their insulin injection as any delay in eating could result in hypoglycaemia.
Can student determine the correct amount of insulin and give their own injections? Yes / No
If Yes, do they require school staff supervision? Yes/No
Names of staff to determine insulin dose and give insulin injection/supervise student calculating insulin dose and self injecting insulin (delete as applicable).
All staff named above should have received training by a Paediatric Diabetes Specialist Nurse and been assessed as competent to support the student in the management of their diabetes (see attached competency documents).
Name of lunchtime insulin:

Usual Lunchtime Dose:	units	
OR flexible dosing using	units/	grams of carbohydrate.
Dose Amendments:	Date of amen	dment:
Additional insulin to be give using the following adjustm	en <b>at lunchtime only</b> to correct high blood gent:-	glucose levels (above 10mmols/l)
Give 1 extra unit of Give this amount in addition	for every mmols/l that n to usual lunchtime insulin dose.	blood glucose is above 10 mmols/l.
	ent for the staff members named above to c student calculating insulin dose and self inje	•
Signed	Date	
meter and foods/drinks to to equipment in the changing	lucose levels and cause hypoglycaemia, the reat hypoglycaemia with the student when the room or class room.  els before, during exercise (every 30–45 in the student when the st	hey exercise. Do not leave this
<ul><li>less than 4 mmol/l</li></ul>	Allow pupil to treat their hypoglycaemia (carbohydrate snack.	see below), then eat a
■ 4-7 mmol/l	Allow pupil to eat a carbohydrate snack.	
■ 7.1-14 mmol/l	No snack needed, but stop and check blo 30-45 minutes of exercise. If levels have the advice above. If levels have risen to radvice below. Otherwise carry on.	fallen to less than 7.1 mmol/l, follow
more than 14mmol/l	Encourage pupil to drink extra sugar-free	fluids.
	If it is less than 2 hours since the pupil lasshould be OK to take part in exercise but that blood glucose levels have fallen belowexercising and follow advice below).	stop after 30-45 minutes to check

<u>However</u>, if it is more than 2 hours since the pupil last ate a meal or snack, check blood for ketones:-

**Ketones less than 0.6mmol/I** - it should be OK to take part in exercise, but stop after 30-45 minutes to check blood glucose and ketone levels. If these levels have fallen it should be OK to continue with exercise. However, if these levels have risen, **stop** exercising and contact parents for advice.

**Ketones over 0.6mmol/I** – **do not** exercise and advise parents of current blood glucose and blood ketone levels.

### Hypoglycaemia (blood glucose level below 4mmols/l)

Common causes

Hypoglycaemia is the full name for a hypo or low blood glucose level. Hypos occur when blood glucose levels fall too low for the body to work normally. For most people this happens when their blood glucose levels fall below 4 mmols/l.

Common cianc

Common causes	ooniinon signs	
Too much insulin	Looking pale	Weakness/ Shaking
Not enough food	Sweating	Hunger
Delayed/missed meal or snack	Shaking	Blurred vision
Exercise or activity	Tiredness	Pins & needles
Extremes of hot or cold weather	Unusual behaviour	Dizziness
Stress or excitement	Slurred speech	Headache
	·	Confusion

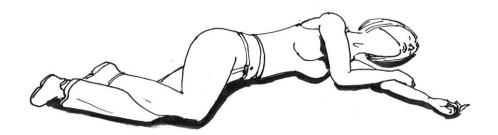
Pupil's usual signs & symptoms of hypoglycaemia: <sub>.</sub>	

# Treatment of hypoglycaemia (requires immediate treatment)

Do not send student out of the room to seek help, call for assistance to come to the student, as walking can further reduce blood glucose levels.

Student should wash their hands and check blood glucose level. If below 4 mmol/l, give 10-20 grams of fast acting carbohydrate to eat or drink such as 3-6 glucose tablets/Fruit Pastilles/Starburst sweets, 1-2 tubes of Glucogel or 100-200 mls fizzy drink or squash (non-diet). Wait 15 minutes then re-check blood glucose levels. If still below 4mmol/l, give more sugary food as above. Repeat this process until blood glucose levels are above 4 mmol/l, then give some starchy food such as 2 plain biscuits, a packet of crisps, cereal bar or next meal if due.

If the student is unconscious, having a seizure (convulsion), or unable to swallow effectively, place in the recovery position and call an ambulance (dial 999), then contact the student's parent or guardian. Do not give anything by mouth!



The recovery position

Common symptoms

# Hyperglycaemia (blood glucose level above 10mmols/I)

Hyperglycaemia is the medical term for blood glucose levels above 10mmol/l. It is common to detect high blood glucose levels if it is less than 2 hours since carbohydrate was last eaten as the insulin has not had sufficient time to work. However, if it is more than 2 hours since the student last ate, high blood glucose

may be due to a lack of insulin which can lead to the breakdown of fat for energy and the production of ketones as a waste product.

When the short a selected the	Common signs & symptoms		
Wrong carbohydrate calculation	Thirst		
Missed/ delayed insulin injections	Frequent passing of urine		
Snacking frequently between meals Illness	Tummy pains		
Problem with insulin or insulin device	Tiredness Moody Nausea/vomitting		
Being less active than usual			
Not drinking enough fluids Stress and anxiety	fast breathing Headache		
•	Blurred vision		
Periods of growth e.g. puberty  Blurred vision			
Pupil's usual signs & symptoms of hyperglyc	caemia:		
Treatment of hyperglycaemia.			
will probably be affected by high blood gluco vomiting, lethargy, check blood ketone level	es. Be aware that concentration levels, energy levels and mood se levels. If unwell in any way, for example headache, nausea, and contact parents/guardian for advice/assessment. If blood ood ketone levels and if these are above 0.6mmol/l, contact dose of insulin may be required.		
Arrangements in case of support staff absenstudent absence due to medical needs:-	ce, pupil refusal of medical support/intervention and prolonged		
Staff absence:			
Pupil refusal of medical support/intervention:	:		
Prolonged student absence due to medical r	needs:		
Is a statement of Special Educational Needs	and Disability in place? Yes/No		
If Yes, number of hours of support funded: _			
Supplies to be provided by parent/guardia	an and kept at School		
Blood glucose meter, blood glucose and blook Lancet device and lancets	od ketone test strips		
Insulin pen, pen needles, insulin cartridges Sharps box (to be replaced by parent/carer e	every 3 months)		

Glucogel (to be used if in a confused state and	
refuses to eat or drink, but can still swallow effectively). Carbohydrate containing snacks	
Area in school where spare supplies to be kept and when	re pupil will carry out routine
diabetes management:	
Signatures	
I give permission for the release of information in this hea	alth care plan to all staff members of m to support my child with the diabetes care tasks
outlined above. I also give permission for any school state.  Nursing Service, School Nursing Service or other healthor  managing my child's diabetes and for these healthcare p  information required to maintain my child's health and sa	ff member to contact members of the Diabetes care professionals for advice or information about professionals to release the necessary advice or
Student's Parent/Guardian:	Date:
This Diabetes Care Plan has been agreed with:	
Student's Diabetes Specialist Nurse:	
Name:Signed:	Date:
School staff representative:	
Designation	
Name:Signed:_	Date:
Handling and storage of insulin in school	
In accordance with the Control of Substances Hazardous prescribed medication, must be handled and stored safe that medicines are are stored safely. All emergency med and not locked away. Insulin should generally be kept in young people. At the discretion of the school, if they are satisfied that the handling and administration of their own insulin, they ma understanding that if the insulin is to be left out of control in to a member of school staff for safe storage. This arrangement is agreed between the school, the pare	ely. The Head teacher is responsible for ensuring licines such as glucogel should be readily available a secure place not accessible to children and the young person will be responsible for the safe by allow them to keep it with them. This is on the I or sight of the young person, they should hand it
prescribed medication, must be handled and stored safe that medicines are are stored safely. All emergency med and not locked away. Insulin should generally be kept in young people. At the discretion of the school, if they are satisfied that the handling and administration of their own insulin, they ma understanding that if the insulin is to be left out of control in to a member of school staff for safe storage.	ely. The Head teacher is responsible for ensuring licines such as glucogel should be readily available a secure place not accessible to children and the young person will be responsible for the safe by allow them to keep it with them. This is on the I or sight of the young person, they should hand it ents/guardian and the pupil.

Pupil: \_\_\_\_\_\_ Date: \_\_\_\_\_

#### References

Diabetes Control and Complications Trial Research Group (1993) The effect of intensive treatment of diabetes on the development and progression of long-term complications in insulin-dependent diabetes mellitus. New England Journal of Medicine, 329(14) 977-86.

Department of Health (2007) Making Every Young Person with Diabetes Matter. London, DOH (2007).

National Collaborating Centre for Women's and Children's Health (commissioned by NICE) 2004. Type 1 Diabetes - Diagnosis and Management of Type 1 Diabetes in Children and Young People. RCOG Press, London.

Shropshire Community Health NHS Trust. Guideline for the management of Hypoglycaemia.

ISPAD Clinical Practice Consensus Guidelines 2009 Compendium – Assessment and management of hypoglycaemia in children and adolescents with diabetes. Paediatric Diabetes, 10 (suppl. 12), 134-145

Health and Safety Executive. <u>Control of Substances Hazardous to Health Regulations 2002</u> (COSHH) www.hse.gov.uk

Department for Education (2014) Supporting pupils at school with medical conditions – Statutory guidance for governing bodies of maintained schools and proprietors of academies in England. London, DFE (2014)

Author: Shropshire Paediatric Diabetes team Implementation Date: February 2006

Last review: August 2014 Next Review: August 2015

# INDIVIDUAL HEALTH CARE PLAN FOR DIABETES MANAGEMENT IN SCHOOL USING INSULIN PUMP THERAPY

This care plan has been agreed by the student's diabetes specialist nurse, parents/guardian, the child/young person and relevant school staff. The plan should be reviewed at least annually by parents/guardian and school staff, with the involvement of the diabetes specialist nurse if there have been major changes in management.

Name of School:			
Date of Plan:			
Review Dates:			
Student's Name:		Date of Birth:	
Address:			
Who to contact for further	information/advice		
Mother/Guardian:			
Telephone: Home:	Work:	Mobile:	
Father/Guardian:			
Telephone: Home:	Work:	Mobile:	
Diabetes Nurse Name:		Phone number:	
School Nurse:		Phone number:	
School/Home Link staff men	nber:		
		eived training by a Paediatric Diabetes Special tudent in the management of their diabetes.	ist
Blood Glucose Monitoring	l.		
also be carried out if the stud	dent exhibits symptoms of hyp	ts any food containing carbohydrate. They sho perglycaemia (blood glucose level above 4 mmol/l) and appropriate action taken (see flo	
Blood glucose levels should	also be routinely checked at	the following times:-	
Midmorning Time:	Before Lunch Time:	Midafternoon Time:	
At the end of school day Tim	ne: Be	fore afterschool clubs Time:	
Before, during (every 30-45	minutes) and after exercise T	ime:	

Target range for blood glucose is mmol/l.
Some blood glucose meters will automatically transfer the test result to the student's insulin pump. For other blood glucose meters, the test result will need to be programmed into the insulin pump.
Can student perform own blood glucose checks? Yes / No
If Yes, do they require school staff supervision? Yes/No
Names of staff to perform blood glucose tests/ supervise student carrying out their own blood glucose test. (delete as applicable)
All staff named above should have received training by a Paediatric Diabetes Specialist Nurse and been assessed as competent to support the student in the management of their diabetes (see attached competency documents).
Meals and snacks required
Mid-morning snack:
Lunch:
Mid-afternoon snack:
After school snack:
Insulin administration
Insulin is delivered continuously (basal insulin) via an insulin pump which is worn by the student throughout the day and night. Additional insulin is delivered via the pump when foods containing carbohydrate are eaten or to correct an elevated blood glucose level (bolus insulin). Please refer to the insulin pump instruction manual/sheets for step by step instructions on how to use the pump.
Name of insulin in the insulin pump :
Possible side effects of insulin:  Localised pain, inflammation or irritation - apply cold compress and inform parent/ guardian.  Hypoglycaemia (blood glucose less than 4mmol/l) – see below for signs, symptoms and management
Correction bolus (for elevated blood glucose levels) to be considered if blood glucose is abovemmol/l
Please refer to hyperglycaemia flow chart for action required if the blood glucose level is above 14mmol/l.

If insulin is to be delivered to correct an elevated blood glucose level (determined by a blood glucose test), the blood glucose level should be programmed into the insulin pump. The insulin pump will then calculate the dose of insulin required and this should be delivered via the pump as a *normal* bolus.

### Insulin bolus for food

If insulin is to be delivered for carbohydrate foods, a blood glucose test should be carried out and the result programmed into the insulin pump along with the number of grams of carbohydrate to be eaten. The insulin pump will then calculate the dose of insulin required and this should be delivered via the pump <u>immediately</u> before the food is eaten unless blood glucose result is less than 4 mmols/l, in which case the student should be treated for hypoglycaemia (see below) and should eat <u>before</u> receiving the insulin bolus.

NB. Students should not be required to queue for food after receiving their insulin bolus as any delay in eating could result in hypoglycaemia.

Type and duration of insulin bolus required for food at:-
Morning snack
Lunch
Afternoon snack
Can student programme the blood glucose result and carbohydrate amount (if required) into their insulin pump and deliver their insulin via the pump? Yes / No
If Yes, do they require school staff supervision? Yes/No
Names of staff to programme the insulin pump and deliver insulin/supervise student self programming the insulin pump and self delivering insulin via the pump (delete as applicable).
All staff named above should have received training by a Paediatric Diabetes Specialist Nurse and been assessed as competent to support the student in the management of their diabetes (see attached competency documents).
Exercise and Sports
Exercise can lower blood glucose levels and cause hypoglycaemia, therefore always take a blood glucose meter and foods/drinks to treat hypoglycaemia with the student when they exercise. Do not leave this equipment in the changing room or class room.
Does the insulin pump require disconnection for sport? Yes/No
If the pump is disconnected for sport, a blood glucose test should be carried out when the pump is reconnected and a correction dose of insulin given if the blood glucose level is above mmol/l.
Can the student disconnect their own insulin numn? Yes/No

Is a temporary basal rate reduction required for sport? Yes/No
If Yes, time temporary basal rate to begin
% basal rate reduction required
Duration of basal rate reduction
Can student programme temporary basal rate reduction into their insulin pump? Yes/No
If Yes, do they require school staff supervision? Yes/No
Names of staff to disconnect insulin pump/programme temporary basal rate reduction into insulin pump/supervise student self programming temporary basal rate reduction into their insulin pump (delete as applicable).

All staff named above should have received training by a Paediatric Diabetes Specialist Nurse and been assessed as competent to support the student in the management of their diabetes (see attached competency documents).

Check blood glucose levels before, during (every 30–45 minutes) and after exercise and follow advice below.

### Blood glucose:-

less than 4 mmol/l
 Allow pupil to treat their hypoglycaemia (see below), then eat a carbohydrate snack (do not give insulin for this snack)

4-7 mmol/l
 Allow pupil to eat a carbohydrate snack (do not give insulin for

this snack).

7.1-14 mmol/l
 No snack needed, but stop and check blood glucose levels after

30-45 minutes of exercise. If levels have fallen to less than 7.1 mmol/l, follow the advice above. If levels have risen to more than 14 mmol/l, follow the

advice below. Otherwise carry on.

more than 14mmol/l Encourage pupil to drink extra sugar-free fluids.

If it is less than 2 hours since the pupil last ate a meal or snack, it should be OK to take part in exercise but stop after 30-45 minutes to check that blood glucose levels have fallen below 14mmol/l (if not fallen, stop exercising and follow advice below).

<u>However</u>, if it is more than 2 hours since the pupil last ate a meal or snack, check blood for ketones:-

**Ketones less than 0.6mmol/I** - it should be OK to take part in exercise, but stop after 30-45 minutes to check blood glucose and ketone levels. If these levels have fallen it should be OK to continue with exercise. However, if these levels have risen, **stop** exercising and contact parents for advice.

**Ketones over 0.6mmol/l** – **do not** exercise and follow the advice on the hyperglycaemia flow chart.

Parent/Guardian Agreement for the staff members named above to programme the insulin pump and

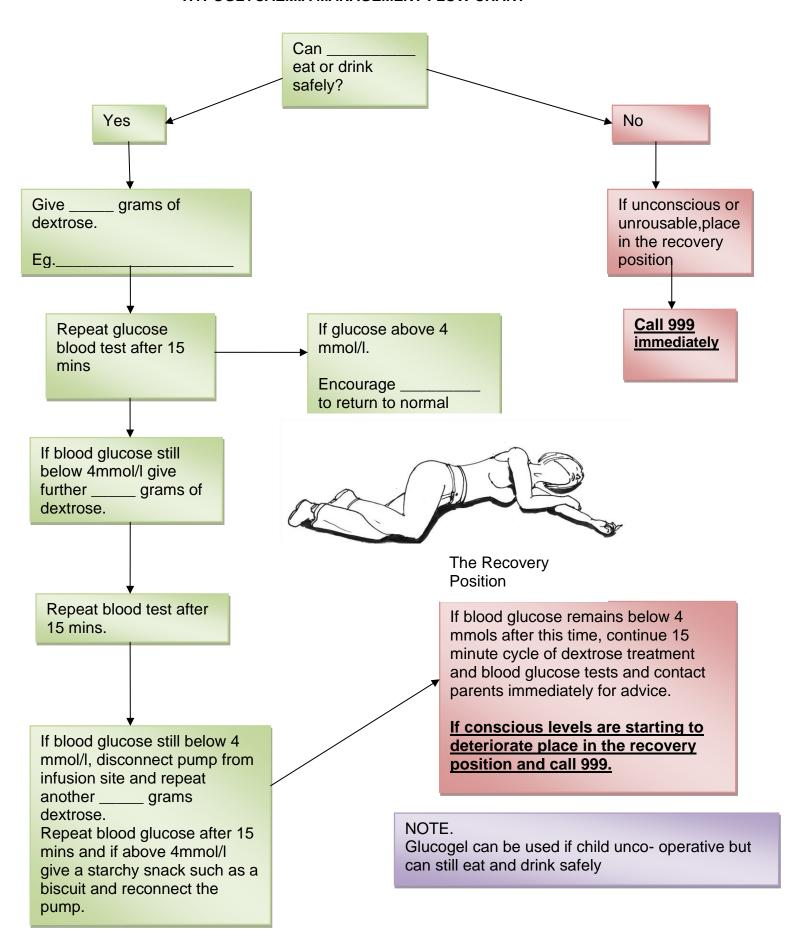
deliver insulin/supervise student self programming the insulin pump and self delivering insulin via the pump (delete as applicable). **Signed** \_\_\_\_\_\_ Date \_\_\_\_\_ Hypoglycaemia (blood glucose level below 4mmols/I) Hypoglycaemia is the full name for a hypo or low blood glucose level. Hypos occur when blood glucose levels fall too low for the body to work normally. For most people this happens when their blood glucose levels fall below 4 mmols/l. Common causes Common signs **Common symptoms** Looking pale Weakness Too much insulin Not enough food Sweating Shaking Delayed/missed meal or snack Shaking Blurred vision Exercise or activity **Tiredness** Pins & needles Extremes of hot or cold weather Unusual behaviour **Dizziness** Stress or excitement Slurred speech Headache Tiredness Hunger Confusion Pupil's usual signs & symptoms of hypoglycaemia:

### Treatment of hypoglycaemia (requires immediate treatment)

Do not send student out of the room to seek help, call for assistance to come to the student, as walking can further reduce blood glucose levels. Student should wash their hands and check blood glucose level. If below 4 mmol/l, follow the advice in the hypoglycaemia flow chart below:-

N.B. If the student has a blood glucose level under 4mmol/l and the pump is delivering an extended bolus of insulin from a meal or snack, or there is a temporary increased basal rate active, these should be cancelled and treatment for hypoglycaemia given as below.

# HYPOGLYCAEMIA MANAGEMENT FLOW CHART



# Hyperglycaemia (blood glucose level above 10mmols/I)

Hyperglycaemia is the medical term for blood glucose levels above 10mmol/l. It is common to detect high blood glucose levels if it is less than 2 hours since carbohydrate was last eaten as the insulin has not had sufficient time to work. However, if it is more than 2 hours since the student last ate, high blood glucose may be due to a lack of insulin which can lead to the breakdown of fat for energy and the production of ketones as a waste product.

#### **Common causes**

Wrong carbohydrate calculation Missed/ delayed insulin injections Snacking frequently between meals Illness Problem with insulin, insulin pump or cannula Being less active than usual Not drinking enough fluids Stress and anxiety Periods of growth e.g. puberty

Common signs & s	symptoms
------------------	----------

Thirst Frequent passing of urine Tummy pains **Tiredness** Moody Nausea/vomiting fast breathing Headache

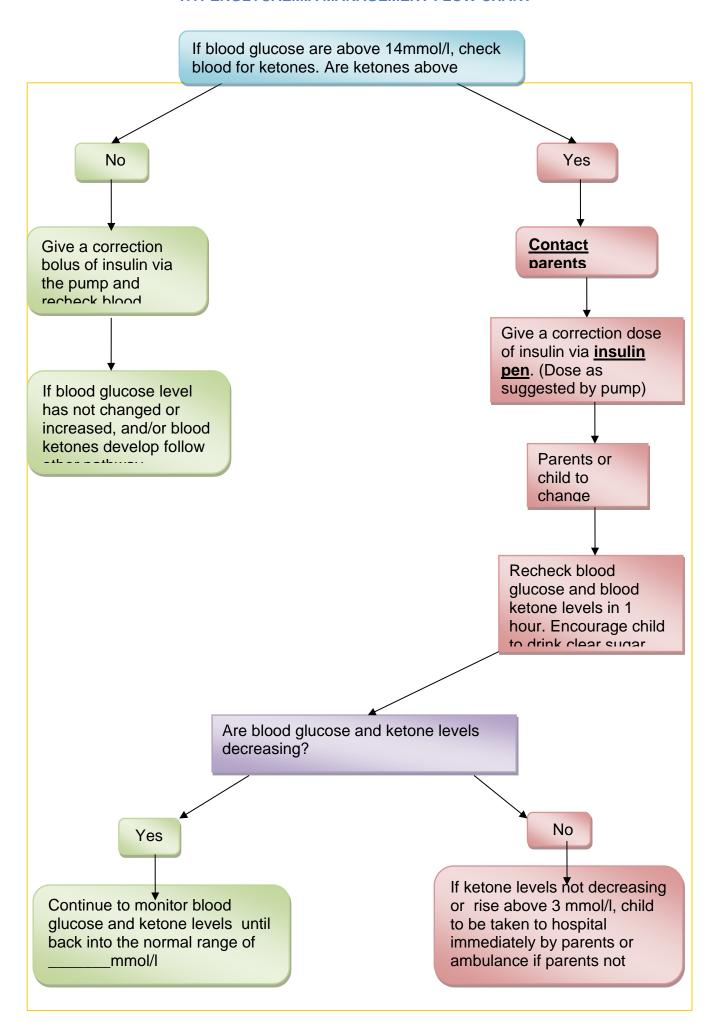
Blurred vision

Pupil's usual signs & symptoms of hyperglycaemia:	

### Treatment of hyperglycaemia.

Allow easy access to drinks and toilet facilities. Be aware that concentration levels, energy levels and mood will probably be affected by high blood glucose levels. If unwell in any way, for example headache, nausea, vomiting, lethargy, check blood ketone level and contact parents/guardian for advice/assessment. If blood glucose levels are above 14mmol/l, check blood ketone levels and follow the advice on the hyperglycaemia flow chart below:-

### HYPERGLYCAEMIA MANAGEMENT FLOW CHART



Arrangements in case of support s student absence due to medical no	· • •	of medical supp	ort/intervention and prolonged
Staff absence:			
Pupil refusal of medical support/in	tervention:		
Prolonged student absence due to	medical needs:		
Is a statement of Special Education	nal Needs and Disability in		
If Yes, number of hours of support	funded:		
Supplies to be provided by pare	nt/guardian and kept at s	chool	
Blood glucose meter, blood glucose Lancet device and lancets Insulin pen, pen needles, insulin construction Sharps box (to be replaced by par Fast-acting source of glucose Glucogel Carbohydrate containing snacks Spare cannula, infusion set and based on the state of	artridges ent/carer every 3 months)	ips	
Area in school where spare supplied diabetes management	, ,		
Signatures			
I give permission for the release of	f information in this health o	eare plan to all e	taff members of
	school enable them to sion for any school staff me Service or other healthcare for these healthcare profes	support my child mber to contact professionals fo ssionals to relea	d with the diabetes care tasks members of the Diabetes r advice or information about
Student's Parent/Guardian:		Date	:
This Diabetes Care Plan has been	agreed with:		
Student's Diabetes Specialist Nurs	se:		
Name:	Signed:		_ Date:
School staff representative:  Designation			
Name:	Signed:		Date:

**Handling and storage of insulin in school** (for spare insulin to be used in the event of hyperglycaemia with elevated blood ketones)

In accordance with the Control of Substances Hazardous to Health Regulations 2002, (COSHH) insulin, a prescribed medication, must be handled and stored safely. The Head teacher is responsible for ensuring that medicines are stored safely. All emergency medicines such as glucogel should be readily available and not locked away. Insulin should generally be kept in a secure place not accessible to children and young people.

At the discretion of the school, if they are satisfied that the young person will be responsible for the safe handling and administration of their own insulin, they may allow them to keep it with them. This is on the understanding that if the insulin is to be left out of control or sight of the young person, they should hand it in to a member of school staff for safe storage.

This arrangement is agreed between the school, the parents/guardian and the pupil.

School Representative:	Date:
Parent/Guardian:	Date:
Pupil:	Date:

#### References

Diabetes Control and Complications Trial Research Group (1993) The effect of intensive treatment of diabetes on the development and progression of long-term complications in insulin-dependent diabetes mellitus. New England Journal of Medicine, 329(14) 977-86.

Department of Health (2007) Making Every Young Person with Diabetes Matter. London, DOH (2007).

National Collaborating Centre for Women's and Children's Health (commissioned by NICE) 2004. <u>Type 1 Diabetes - Diagnosis and Management of Type 1 Diabetes in Children and Young People.</u> RCOG Press, London.

Shropshire Community Health NHS Trust. <u>Guideline for the management of Hypoglycaemia.</u>

ISPAD Clinical Practice Consensus Guidelines 2009 Compendium – Assessment and management of hypoglycaemia in children and adolescents with diabetes. <u>Paediatric Diabetes</u>, 10 (suppl. 12), 134-145

Health and Safety Executive. <u>Control of Substances Hazardous to Health Regulations 2002</u> (COSHH) www.hse.gov.uk

Department for Education (2014) Supporting pupils at school with medical conditions – Statutory guidance for governing bodies of maintained schools and proprietors of academies in England. London, DFE (2014)

Author: Shropshire Paediatric Diabetes team Implementation Date: February 2006

Last review: August 2014 Next Review: August 2015

# Section 23: Templates

# Template A: INDIVIDUAL HEALTHCARE PLAN

Name of oak as Vas Warm	
Name of school/setting:	
Child's name:	
Group/class/form:	
Date of birth:	
Child's address:	
Medical diagnosis or condition:	
Date:	
Review date:	
Family Contact Information	
1. Name:	
Phone no. (work):	
(home):	
(mobile):	
2. Name:	
Relationship to child:	
Phone no. (work):	
(home):	
(mobile):	
Clinic/Hospital Contact	
Name:	
Phone no:	
G.P.	
Name:	
Phone no:	
Who is responsible for providing	
support in school?:	
	of child's symptoms, triggers, signs, treatments, facilities,
equipment or devices, environmental issue	55 EIU.

name of medication, dose, method of administration, when administered by/self-administered with/without supervision:	to be taken, side effects, contra-indications,
Daily care requirements:	
Specific support for the pupil's educational, social and emot	tional needs:
Arrangements for school visits/trips etc:	
Other information:	
Describe what constitutes an emergency, and the action to	take if this occurs:
Who is responsible in an emergency (state if different for of	f-site activities)?:
Plan developed with:	
Staff training needed/undertaken – who, what, when:	
Form copied to:	

Template B:

School:		Addres	ss:				
PARENTAL AGREEMENT FOR SETTING TO ADMINISTER MEDICATION							
DETAILS OF PUPIL (Capitals							
Name		M/F	Date of Birth	/ /	class/ form:		
Condition or illness (eg Asthmalllness, etc):	a; Diabetes; Epil	epsy, C	ystic Fibro	osis, Anaphy	rlaxis, Recover	ry from?	
DOCTOR'S DETAILS							
Doctor's Name	Medica Practice				Telephone Number		
MEDICATION AND ADMINIS	TRATION						
Name of medication (give full of Type of Medication (eg tablets	J			•	•	t)	
Date Dispensed:	Dosage and me	ethod:					
Times to be Is precise timing critical? Yes/ No Taken in School:							
Time of last dosage?							
For how long will your child ne	ed to take this m	edicatio	n?				
For medication that need not be administered at pre-set times please indicate when it should be given: (eg before exercise, onset of asthma attack, onset of migraine etc)							
The medication needs to be administered by a member of staff  Yes  N			No				
My child is capable of administering the medication him/herself under the supervision of a Message No member of staff				No			
I would like my child to keep his/her medication on him/ her for use as necessary  Yes  No				No			
The medication needs to be readily accessible in case of emergency  Yes  No				No			
ADDITIONAL INFORMATION							
Precautions or Side Effects:							
What to do in an emergency:							

(Please read the notes on the reverse of this form carefully If you are in doubt about how the medicine is to be given you must seek the advice of your child's doctor before completing this form.)

The doctor named above has advised that it is necessary for my child to receive his/her medication during school time. I understand that teachers have no *obligation* to give or supervise the administration of medicines at school. However, I request that the medication named above be administered by/taken under supervision of a member staff, who may not have had any first aid or medical training. The school, the

Headteacher and staff accept no responsibility for any injury, death or damage suffered by a pupil as a result of the administration of medicine mentioned in this form, other than any injury, death or damage which arises because the school or any members of its staff have been negligent I shall arrange to collect and dispose of any unused, expired medicine at the end of each term.

Signed: Parent/Carer	Date:

#### **NOTES**

- 1. The school will consider each request on its merits. Where it is practicable the school may well prefer parents to come into school at appropriate times to administer the medicine themselves or make arrangements at break or lunchtime for the pupil to go home to receive the medication.
- 2. The school may refuse to undertake administration where this is seen to be the reasonable decision in the best interests of the school. For example where timings of administration are critical and crucial to the health of the pupil and cannot be guaranteed; where specific technical or medical knowledge and/or training is required or where administration would make unacceptable intimate contact with the pupil necessary.
- 3. The school will not agree to administer any medication in school without a written request using this form, having first been made.
- 4. The school will not agree to administer any medication in school that is not essential to be administered during the course of the school day. (If it is acceptable for doses to be given before and after school the school should not be being asked to administer during the school day).
- 5. All requests will need to be discussed fully with the head teacher or other authorised member of staff before any medicines are sent into school.
- 6. Any prescribed medicine must be supplied to the school in the original container labelled by the pharmacist with the name of the medicine, full instructions for use and the name of the pupil. Any non-prescribed medicine bought by the family should be in the original container bearing the manufacturer's instruction/guidelines. The school may refuse to administer any medicines supplied in inappropriate containers.
- 7. For pupils on long-term medication the request form should be renewed by the parent/carer when required by the school and in any event at the beginning of each new school year.
- 8. Parents are responsible for notifying the school immediately in writing of any subsequent changes in medicines or doses.
- 9. Parents are responsible for notifying the school immediately the doctor has stopped the medication.
- 10. Parents are responsible for collecting and disposing of any unused or expired medicine at the end of each term.
- 11. A record will be kept by the school of all medicines administered and when in respect of each pupil for whom it has agreed to administer medicines.
- 12. Where they feel it to be necessary the school reserves the right to ask parents to supply a doctors note to support/confirm the information given on the request form.
- 13. You may find it necessary to seek your Doctor's help in completing this form.

# Template C: RECORD OF MEDICINE ADMINISTERED TO AN INDIVIDUAL CHILD

Name of school/setting:			
Name of child:			
Date medicine provided by	parent:		
Group/class/form:			
Quantity received:			
Name and strength of medic	cine:		
Expiry date:			
Quantity returned:			
Dose and frequency of med	licine:		
Staff signature:		 Print name	D:
Signature of parent:		Print name	e:
Date:			
Time given:			
Dose given:			
Name of member of staff:			
Staff initials:			
Date:			
Time given:			
Dose given:			
Name of member of staff:			
Staff initials:			
Date:			
Time given:			
Dose given:			
Name of member of staff:			
Staff initials:			

# C: Record of medicine administered to an individual child (Continued)

Date:		
Time given:		
Dose given:		
Name of member of staff:		
Staff initials:		
Date:		
Time given:		
Dose given:		
Name of member of staff:		
Staff initials:		
Date:		
Time given:		
Dose given:		
Name of member of staff:		
Staff initials:		
Date:		
Time given:		
Dose given:		
Name of member of staff:		
Staff initials:		

Template D: SCHOOL RECORD

Form MED 2

	SCHOOL RECORD OF MEDICATION ADMINISTRATION TO ALL CHILDREN	
Name of school:		

#### Notes:

- 1. No medication should be administered to any pupil without a parental request form (Med 1) having been received. Med 1 should be held within this administration record file until the completion of the period of medication when the request form should be transferred to the pupil's personal file.
- 2. Any administration of medication including analgesic (pain reliever) to any pupil must be recorded.

Date	Time	Pupil's Name	Name of Medication	Dose Given	Any Reactions/Remarks	Signature of Staff - Please print name

Date	Time	Pupil's Name	Name of Medication	Dose Given	Any Reactions/Remarks	Signature of Staff - Please print name
						Please print name

### Template E:

School:	Address:
---------	----------

### Misadministration of Medications for Schools Form

<b>-</b>		_				
Name of child who received the Incorrect medication.		Name:				
incorrect medication.		Address:				
	-					
Date incident of	occurred					
Time incident of	occurred					
Who was the o prescribed for	riginal medication ?					
Please list the	Name of Medication	Dose give	en Co	mments		
incorrect medication						
administered						
Was the child a		Yes		No		
Hospital ?(plea	se tick) ospital and what time					
were they adm						
					<del>,</del>	
	from a doctor or other than hospital)	Yes		No		
i naimacist :(c	mer man nospital)	Date and tin	ne advice s	sought		
	r or Pharmacist					
Contact details						
(address, telep	hone, number)					
Persons on du						
time incident occurred						
Child's Record summary of cons		servation:				
parents						
contacted						
Was the member of staff administering trained and authorised to do so ?(plea			tion	Vas	N1 -	
trained and au	ase circie)		Yes	No		

How did the incident occur?	Describe in full details:			
	Outcome:	Pleas	e tick/add comm	nents
completed	med and incident report form			
Child monitor	red with no ill effects			
Outcome uncertain				
Child may have short term side effects				
Child survive damage	d but may have long term			
If admitted to hospital how long did they stay in for (dates from/to)				
What systems were in place at the time medication was incorrectly administered?				
Risk assessment reviewed				
Training needs identified				
Misadministration form completed  copy sent to Internal Health and Safety  copy on child's file				

Template F: staff training record – administration of medicines

Name of school/setting:			
Name:			
Type of training received:			
Date of training completed:			
Training provided by:			
Profession and title:			
<del>-</del>	per of staff] has received the training detailed above and is competent eatment. I recommend that the training is updated [name of member		
Trainer's signature:	Print name:		
Date:			
I confirm that I have receive	ed the training detailed above.		
Staff signature:	Print name:		
Date:	Suggested review date:		

Template G: CONTACTING EMERGENCY SERVICES

Request an ambulance - dial 999, ask for an ambulance and be ready with the information below.

Speak clearly and slowly and be ready to repeat information if asked.

- 1. your telephone number
- 2. your name
- 3. your location as follows [insert school/setting address]
- 4. state what the postcode is please note that postcodes for satellite navigation systems may differ from the postal code
- 5. provide the exact location of the patient within the school setting
- 6. provide the name of the child and a brief description of their symptoms
- 7. inform Ambulance Control of the best entrance to use and state that the crew will be met and taken to the patient
- 7. put a completed copy of this form by the phone

Template H: MODEL LETTER INVITING PARENTS TO CONTRIBUTE TO INDIVIDUAL HEALTHCARE PLAN DEVELOPMENT

**Dear Parent** 

#### DEVELOPING AN INDIVIDUAL HEALTHCARE PLAN FOR YOUR CHILD

Thank you for informing us of your child's medical condition. I enclose a copy of the school's policy for supporting pupils at school with medical conditions for your information.

A central requirement of the policy is for an individual healthcare plan to be prepared, setting out what support the each pupil needs and how this will be provided. Individual healthcare plans are developed in partnership between the school, parents, pupils, and the relevant healthcare professional who can advise on your child's case.

The aim is to ensure that we know how to support your child effectively and to provide clarity about what needs to be done, when and by whom.

Although individual healthcare plans are likely to be helpful in the majority of cases, it is possible that not all children will require one. We will need to make judgements about how your child's medical condition impacts on their ability to participate fully in school life, and the level of detail within plans will depend on the complexity of their condition and the degree of support needed. A meeting to start the process of developing your child's individual health care plan has been scheduled for xx/xx/xx. I hope that this is convenient for you and would be grateful if you could confirm whether you are able to attend.

The meeting will involve [the following people]. Please let us know if you would like us to invite another medical practitioner, healthcare professional or specialist and provide any other evidence you would like us to consider at the meeting as soon as possible.

If you are unable to attend, it would be helpful if you could complete the attached individual healthcare plan template and return it, together with any relevant evidence, for consideration at the meeting.

I [or another member of staff involved in plan development or pupil support] would be happy for you contact me [them] by email or to speak by phone if this would be helpful.

Yours sincerely

Template J: Consent form for USE OF EMERGENCY SALBUTAMOL INHALER

[Insert school name]

#### Child showing symptoms of asthma / having asthma attack

- 1. I can confirm that my child has been diagnosed with asthma / has been prescribed an inhaler [delete as appropriate].
- 2. My child has a working, in-date inhaler, clearly labelled with their name, which they will bring with them to school every day.
- 3. In the event of my child displaying symptoms of asthma, and if their inhaler is not available or is unusable, I consent for my child to receive salbutamol from an emergency inhaler held by the school for such emergencies.

Signed:	Date:
Name (print):	
Child's name:	Class:
Parent's address and contact details:	
Telephone:	
Information taken from" Cuidence on the use of a	morganov salbutamal inhalara in sabaala"

Information taken from Guidance on the use of emergency salbutamol inhalers in schools

Template K: SPECIMEN LETTER TO INFORM PARENTS OF EMERGENCY SALBUTAMOL INHALER USE

[Insert school name	e]		
Child's name:			_Class:
Date:			
Dear	······································		
	nally notify you that		has had problems with his /
This happened when			
<ul><li>They did no use the em</li><li>Their own a</li></ul>	ergency asthma inhaler asthma inhaler was not v asthma inhaler containi	a inhaler with them, so containing salbutamol working, so a member	r. a member of staff helped them t They were given puffs. of staff helped them to use the ere given puffs
Although they soon doctor as soon as		rongly advise that you	have your seen by your own
Yours sincerely,			
Information taken f	rom" Guidance on the u	se of emergency salbu	itamol inhalers in schools"
Appendix 1:			

**EXAMPLE POLICY FOR THE ADMINISTRATION OF MEDICATION IN SCHOOL** 

Page **45** of **48** 

1.5.1 The Board of Governors and staff of (name of school) wish to ensure that pupils with medication needs receive appropriate care and support at school. The Head will accept responsibility in principle for members of the school staff giving or supervising pupils taking prescribed medication during the school day where those members of staff have volunteered to do so.

#### Please note that parents should keep their children at home if acutely unwell or infectious.

- 1.5.2 Parents are responsible for providing the Principal with comprehensive information regarding the pupil's condition and medication.
- 1.5.3 Prescribed medication will not be accepted in school without complete written and signed instructions from the parent.
- 1.5.4 Staff will not give a non-prescribed medicine to a child unless there is specific prior written permission from the parents.
- 1.5.5 Only reasonable quantities of medication should be supplied to the school (for example, a maximum of four weeks supply at any one time).
- 1.5.6 Where the pupil travels on school transport with an escort, parents should ensure the escort has written instructions relating to any medication sent with the pupil, including medication for administration during respite care.
- 1.5.7 Each item of medication must be delivered to the Principal or Authorised Person, in normal circumstances by the parent, in a secure and labelled container as originally dispensed. Each item of medication must be clearly labelled with the following information:
  - . Pupil's Name.
  - . Name of medication
  - . Dosage
  - . Frequency of administration
  - Date of dispensing
  - . Storage requirements (if important)
  - . Expiry date

#### The school will not accept items of medication in unlabelled containers.

- 1.5.8 Medication will be kept in a secure place, out of the reach of pupils. Unless otherwise indicated all medication to be administered in school will be kept in a locked medicine cabinet.
- 1.5.9 The school will keep records, which they will have available for parents.
- 1.5.10 If children refuse to take medicines, staff will not force them to do so, and will inform the parents of the refusal, as a matter of urgency, on the same day. If a refusal to take medicines results in an emergency, the school's emergency procedures will be followed.
- 1.5.11 It is the responsibility of parents to notify the school in writing if the pupil's need for medication has ceased.

- 1.5.12 It is the parents' responsibility to renew the medication when supplies are running low and to ensure that the medication supplied is within its expiry date.
- 1.5.12 The school will not make changes to dosages on parental instructions.
- 1.5.13 School staff will not dispose of medicines. Medicines, which are in use and in date, should be collected by the parent at the end of each term. Date expired medicines or those no longer required for treatment will be returned immediately to the parent for transfer to a community pharmacist for safe disposal.
- 1.5.14 For each pupil with long-term or complex medication needs, the Head, will ensure that a Medication Plan and Protocol is drawn up, in conjunction with the appropriate health professionals.
- 1.5.15 Where it is appropriate to do so, pupils will be encouraged to administer their own medication, if necessary under staff supervision. Parents will be asked to confirm in writing if they wish their child to carry their medication with them in school.
- 1.5.16 Staff who volunteer to assist in the administration of medication will receive appropriate training/guidance through arrangements made with the School Health Service.
- 1.5.17 The school will make every effort to continue the administration of medication to a pupil whilst on trips away from the school premises, even if additional arrangements might be required.
- 1.5.18 All staff will be made aware of the procedures to be followed in the event of an emergency.

#### Appendix 2:

Department for Education 'Supporting pupils at school with medical conditions'

https://www.gov.uk/government/publications/supporting-pupils-at-school-with-medical-conditions

https://www.gov.uk/government/uploads/system/uploads/attachment\_data/file/350640/guidance\_on\_use\_of\_emergency\_inhalers\_in\_schools\_September\_2014\_\_3\_.pdf

### **Policy Reviews:**

Date	Details
May 2018	Received from T&W May 2018 – Policy has been reviewed and changes have been made to section 6 Managing Medicines on school premises.